# SAL SERIES

# **EMERGENCY REMOTE**



Project:	
Туре:	
Catalog #:	







## **SAL - MR16 SURFACE EMERGENCY REMOTE**

The SAL series is a die-cast aluminum emergency lighting remote that features a powerful MR16 lamp. The SAL series are supplied standard in a white finish. The advanced rotary collar design locks the lamp and internal fixture parts into place while allowing for simple lamp replace-ment. The rotary collar system features a friction lock fully adjustable swivel - no tools are needed to aim the lamp. The operating temperature is from -22°F up to 104°F (-30°C to 40°C).

#### LAMP SELECTION

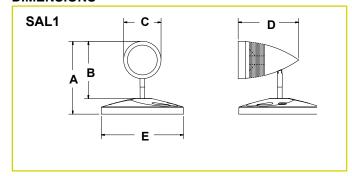
	6V	12V	24V
MR16	6, 10W	10, 12, 20, 35, 50W	12, 20, 35, 50W
MR16 LED	5, 7W	2, 5, 7W	5, 7W

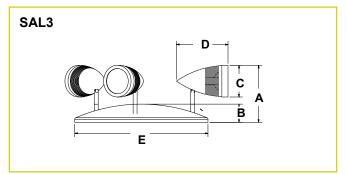
#### **ORDERING LOGIC**

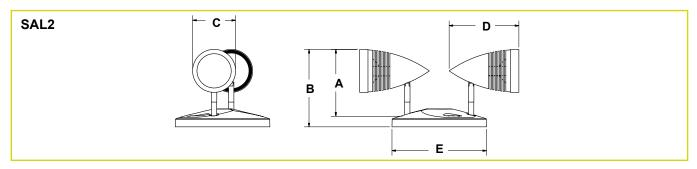
Series	Voltage / Wattage	Options
SAL1 (single head)	See lamp selection	BK (black remote and canopy)
SAL2 (double head)		LL (less canopy)
SAL3 (triple head)		



### **DIMENSIONS**







MODEL	Α	В	С	D	E
SAL1 (single head)	4 <sup>3/8</sup> " (113mm)	3 <sup>1/2</sup> " (89mm)	2 <sup>1/4</sup> " (58mm)	3 <sup>3/4</sup> " (94mm)	5" (127mm)
SAL2 (double head)	4 <sup>1/8</sup> " (104mm)	3 <sup>1/2</sup> " (89mm)	2 <sup>1/4</sup> " (58mm)	3 <sup>3/4</sup> " (94mm)	5" (127mm)
SAL3 (triple head)	4 <sup>1/8</sup> " (104mm)	1 <sup>1/4</sup> " (33mm)	2 <sup>1/4</sup> " (58mm)	3 <sup>3/4</sup> " (94mm)	9 <sup>1/2</sup> " (241mm)